## ARIZONA POWER AUTHORITY BUDGET REQUEST DATA FISCAL YEARS 2023-2025

#### **TAB**

- 1. ABS Transmittal
- 2. Agency Summary
- 3. Five Year Strategic Plan
- 4. Admin Main Report
- 5. Fund 1113 & 1114 Revenue Forecast Methodology
- 6. Org Chart 2023
- 7. Program Budget Unit Summary of Expenditures & Budget Request for All Funds
- 8. Program Budget Unit Summary of Expenditures & Budget Request for Selected Funds
- 9. Program Expenditure Schedule
- 10. Program Summary of Expenditures & Budget Request for Selected Funds
- 11. Program Summary of Expenditures & Budget Request
- 12. Revenue Schedule
- 13. Funding Issue List
- 14. Funding Issue Detail
- 15. Funding Issue Narrative
- 16. Sources & Uses


17.	Summary of Expenditure & Budget Request for All Funds
18.	Summary of Expenditure & Budget Request for Selected Funds

#### **COMMISSION**

PHILIP C. BASHAW— CHAIRMAN
JIM SWEENEY — VICE CHAIRMAN
RUSSELL L. JONES — COMMISSIONER
KIM OWENS — COMMISSIONER
JOHN F. SULLIVAN — COMMISSIONER

#### **STAFF**

JORDY FUENTES – EXECUTIVE DIRECTOR HEATHER COLE – EXECUTIVE SECRETARY



#### **ARIZONA POWER AUTHORITY**

1810 W. Adams Street Phoenix, AZ 85007-2697 (602) 368-4265

WWW.POWERAUTHORITY.ORG

September 12, 2023

The Honorable Katie Hobbs Office of the Governor 1700 W. Washington St., Suite 800 Phoenix, AZ 85007-2883

#### Dear Governor:

Pursuant to A.R.S. § 35-113, please find one original and one copy of the Arizona Power Authority's ABS reports covering information for fiscal year 2024.

Sincerely,

Jordy Fuentes

**Executive Director** 



#### **State of Arizona Budget Request**

State Agency

**Power Authority** 

A.R.S. Citation: A.R.S. §§ 30-101 et seq.

#### **Governor Hobbs:**

This and the accompanying budget schedules, statements and explanatory information constitute the operating budget request for this agency for Fiscal Year 2025.

To the best of my knowledge all statements and explanations contained in the estimates submitted are true and correct.

Appropriated Funds	FY 2024 Expenditure Plan	FY 2025 Funding Issue	FY 2025 Total Request
Total Amount Requested:	1,000.0	(1,000.0)	-
General Fund	1,000.0	(1,000.0)	-
APA - General Fund	-	-	-
Non-Appropriated Funds	FY 2024 Expenditure Plan	FY 2025 Funding Issue	FY 2025 Total Request
Total Amount Planned:	20,833.4	-	20,833.4
Interest Income Fund	246.0	-	246.0
Fund Deposits Fund	20,349.0	-	20,349.0
APA - General Fund	238.4	-	238.4
Power Authority Total:	21,833.4	(1,000.0)	20,833.4

Agency Head: Jordy Fuentes

Title: Executive Director

Jorge C Fuentes

9/12/2023

(signature)

Phone: 6023684265

Prepared by: Sonseeahray Thayer Email Address: sonseeahray@powerau

thority.org

Date Prepared: September 12, 2023

Date Printed: 9/13/2023 7:21:49 AM Transmittal Statement All dollars are presented in thousands.

#### **AGENCY SUMMARY**

**Program:** PAA Power Authority

**Director:** Jordy Fuentes, Executive Director

**Phone:** 6023684265

**Statute:** A.R.S. §§ 30-101 et seq.

Plan Contact: Sonseeahray Thayer, Financial Administrator

6023684265

#### Mission:

To responsibly administrate the Hoover Power allocation to the State of Arizona. In fulfilling this responsibility, the Power Authority strives to be an active leader in managing electric resources in a safe and environmentally prudent manner, and to provide active representation on behalf of the State of Arizona at federal, state, and local forums on issues that impact the public power community as a whole and that specifically involve Arizona and the Authority's power resources.

#### **Description:**

The Arizona Power Authority (APA) manages Arizona's allocation of hydroelectric power from the Hoover Dam for the overall benefit of the state. The APA cooperates with federal, state, and non-governmental agencies to address regulatory, environmental, and other matters that impact electric power and water uses of the Colorado River. In addition, the APA serves as an information resource for its customers on topics that impact their electric resources and the utilization of these resources. The Authority may also pursue generation and/or transmission projects that are within the APA's legislative mandate and are in the best interest of the state.

Goal 1 To analyze cost of service studies and other factors affecting the cost of power from Hoover Dam, in an effort to keep future power costs to a minimum.

Perform	ance Me	easures:		FY 2022	FY 2023	FY 2023	FY 2024	FY 2025
ML Bu	dget T	уре		Actual	Estimate	Actual	<b>Estimate</b>	Estimate
X	IF		nnual revenue ents (in thousands).	67,356	72,703	72,428	71,349	75,869

Goal 2 To ensure the Power Authority has the opportunity to coordinate and cooperate with Federal agencies to supply and deliver Hoover power to the Authority's customers in the State of Arizona.

Per	formance	Measur	es:	FY 2022	FY 2023	FY 2023	FY 2024	FY 2025
ML	Budget	Type		Actual	<b>Estimate</b>	Actual	<b>Estimate</b>	Estimate
X		IP	Customers purchasing power from Arizona Power Authority	63	63	63	63	63

9/11/23 9:30:22 AM

#### **Agency Summary**

Power Authority

Jordy Fuentes, Executive Director

Phone: 6023684265

A.R.S. §§ 30-101 et seq.

#### Mission:

To responsibly administrate the Hoover Power allocation to the State of Arizona. In fulfilling this responsibility, the Power Authority strives to be an active leader in managing electric resources in a safe and environmentally prudent manner, and to provide active representation on behalf of the State of Arizona at federal, state, and local forums on issues that impact the public power community as a whole and that specifically involve Arizona and the Authority's power resources.

#### **Description:**

The Arizona Power Authority (APA) manages Arizona's allocation of hydroelectric power from the Hoover Dam for the overall benefit of the state. The APA cooperates with federal, state, and non-governmental agencies to address regulatory, environmental, and other matters that impact electric power and water uses of the Colorado River. In addition, the APA serves as an information resource for its customers on topics that impact their electric resources and the utilization of these resources. The Authority may also pursue generation and/or transmission projects that are within the APA's legislative mandate and are in the best interest of the state.

#### Agency Summary: (\$ Thousands)

Program	FY 2023 Actual	FY 2024 Estimate	FY 2025 Estimate
Arizona Power Authority	20,023.9	21,833.4	20,833.4
Agency Total:	20,023.9	21,833.4	20,833.4
Funding:			
	FY 2023 Actual	FY 2024 Estimate	FY 2025 Estimate
General Fund	-	1,000.0	-
Other Appropriated Funds	-	-	-
Other Non-Appropriated Funds	20,023.9	20,833.4	20,833.4
Total Funding	20,023.9	21,833.4	20,833.4
FTE Positions	9.0	9.0	9.0

#### **5 Year Plan**

#### **Description:**

#### **Resource Assumptions**

	FY 2026 Estimate	FY 2027 Estimate	FY 2028 Estimate
Full-Time Equivalent Positions	4.0	4.0	4.0
General Fund	-	-	-
Other Appropriated Funds	-	-	-
Non-Appropriated Funds	4.0	4.0	4.0
Federal Funds	_	_	_

Goal 1

To analyze cost of service studies and other factors affecting the cost of power from Hoover Dam, in an effort to keep future power costs to a minimum.

Performance Measures	FY 2022	FY 2023	FY 2023	FY 2024	FY 2025
	Actual	Estimate	Actual	Estimate	Estimate
Hoover annual revenue requirements (in thousands).	67,356	72,703	72,428	71,349	75,869

♦ Goal 2 To ensure the Power Authority has the opportunity to coordinate and cooperate with Federal agencies to supply and deliver Hoover power to the Authority's customers in the State of Arizona.

Performance Measures	FY 2022	FY 2023	FY 2023	FY 2024	FY 2025
	Actual	Estimate	Actual	Estimate	Estimate
Customers purchasing power from Arizona Power Authority	63	63	63	63	63

Date Printed:

### **Agency 5 Year Plan**

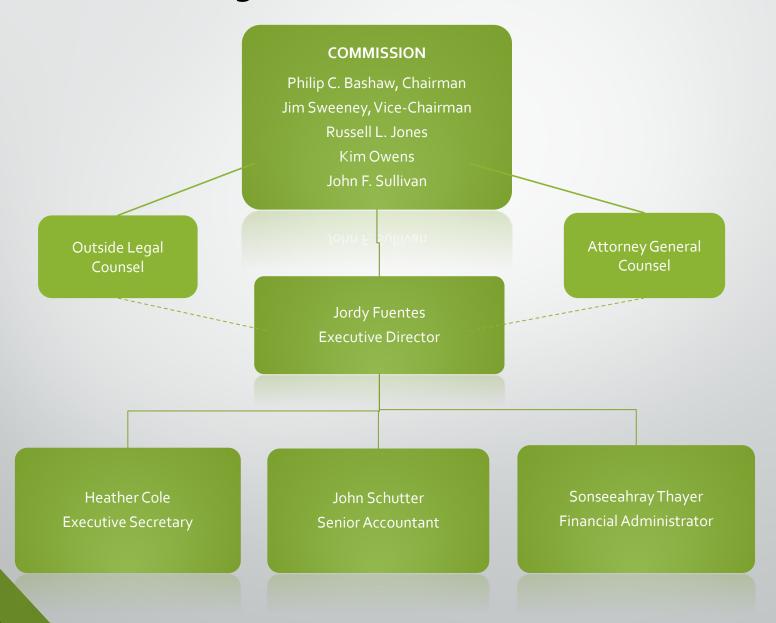
#### **PAA Power Authority**


**Description:** 

#### **Resource Assumptions**

	FY 2026 Estimate	FY 2027 Estimate	FY 2028 Estimate
Full-Time Equivalent Positions	4.0	4.0	4.0
General Fund	-	-	-
Other Appropriated Funds	-	-	-
Non-Appropriated Funds	4.0	4.0	4.0
Federal Funds	-	-	-

## Organizational Chart







Five Year Strategic Plan FY2025-FY2029

> Jordy Fuentes Executive Director

### **TABLE OF CONTENTS**

LETTER FROM EXECUTIVE DIRECTOR
DESCRIPTION OF BUSINESS
MISSION STATEMENT4
STRATEGIC ISSUE #1
STRATEGIC ISSUE #2
STRATEGIC ISSUE #3
GOALS & OBJECTIVES6

#### **COMMISSION**

PHILIP C. BASHAW – CHAIRMAN
JIM SWEENEY – VICE CHAIRMAN
RUSSELL L. JONES – COMMISSIONER
KIM OWENS – COMMISSIONER
JOHN F. SULLIVAN – COMMISSIONER

#### STAFF

JORDY FUENTES – EXECUTIVE DIRECTOR HEATHER COLE – EXECUTIVE SECRETARY



#### ARIZONA POWER AUTHORITY

1810 W. Adams Street Phoenix, AZ 85007-2697 (602) 368-4265

WWW.POWERAUTHORITY.ORG

**September 12, 2023** 

I hereby present the Five-Year Strategic Plan for the Arizona Power Authority. This Strategic Plan covers Fiscal Years 2025 through 2029.

The Authority remains dedicated to its mission to deliver affordable, reliable clean electric power to its customers throughout Arizona from Hoover Dam. Given the rapid pace of change occurring in the power sector today, Arizona Power Authority is proud to help manage such a reliable, renewable, carbon-free, low-cost energy for our state. It is an important role that will help provide stability for years to come. With the doubling of our current customer base in 2017, the Authority is continuing with a customer service program that will help educate our new customers, encourage existing customers and enhance staff to be better resources in the future. As technology is reshaping the energy market, we will monitor this evolving landscape and make sure Arizona, the Authority and its customers are ready for what lies ahead. Given the potential for retirements of multiple customer representatives, the APA is developing training content for its customers.

Thank you,

**Jordy Fuentes** 

**Executive Director** 

#### ARIZONA POWER AUTHORITY

#### **DESCRIPTION OF BUSINESS**

The Arizona Power Authority (the "Authority") is a body, corporate and politic, without taxing power, established by the Arizona Legislature on May 27, 1944 by the Power Authority Act. Under the Power Authority Act, the Authority is directed to obtain electric power developed from the mainstream of the Colorado River and sell such power to certain qualified purchasers. The Power Authority Act provides that the Authority must be a self-supporting agency and prohibits the Authority from incurring any obligation, which would be binding upon the State of Arizona.

The Authority supplies capacity and energy on a wholesale basis to certain power purchasers in the State of Arizona. The Authority's primary source of power and energy is the Hoover Power Plant at Hoover Dam, located approximately 25 miles from Las Vegas, Nevada. Hoover Dam was dedicated in 1935 and the first generator of the Hoover Power Plant was in full operation in October 1936 and has been in continuous operation since. Power and energy from the Hoover Power Plant is transmitted to load centers in Arizona, California and Nevada. The Authority first contracted for Arizona's share of Hoover power in 1952 (approximately 20%) and has continuously provided power and energy to its customers since that time.

The Authority is governed by a commission of five members appointed by the Governor and approved by the State Senate (the "Commission"). The term of office for each member is six years and the members select a chairman and vice-chairman from among its membership for two-year terms.

Pursuant to Arizona law, the Commission serves as the Authority's regulatory body with the exclusive authority to establish electric prices for the capacity and energy generated at Hoover Dam and sold in Arizona. The Authority is a public nonprofit body, operates as an exempt agency, and is required to follow Open Meeting Laws regarding public notice requirements and public meetings. It also has the authority to implement changes in electric price schedules, as needed.

#### ARIZONA POWER AUTHORITY MISSION

To responsibly administrate the Hoover Power allocation to the State of Arizona. In fulfilling this responsibility, the Power Authority strives to be an active leader in managing electric resources in a safe and environmentally prudent manner, and to provide active representation on behalf of the State of Arizona at federal, state, and local forums on issues that impact the public power community as a whole and issues that specifically involve Arizona and the Power Authority's power resources.

#### STRATEGIC ISSUES

#### **STRATEGIC ISSUE #1:** Fiscal Responsibility

Manage resources for APA customers at the lowest possible rates consistent with sound business principles. Review expenditures, scheduled maintenance, additions, improvements and other cost of service factors affecting power generation costs at Hoover Dam.

	FY2022 (actual)	FY2023 (actual)	FY2024 (estimate)	FY2025 (estimate)	FY2026 (estimate)	FY2027 (estimate)
Hoover Annual						
Revenue						
Requirements (in						
thousands)	67,356	72,428	71,349	75,869	79,397	82,735

#### **STRATEGIC ISSUE #2:** Resource Focused

The electrical power industry is going through radical changes today, coupled with the complexities of the Colorado River, and makes the APA a good resource for our customers. It is important that the APA understands the Water-Power-Agriculture nexus, works with fellow state agencies and NGOs in arenas vital to the betterment of Arizona, APA's customers and Public Power as a whole.

#### STRATEGIC ISSUE #3: Customer Support

As our customers face a wave of retirements and we continue to onboard new customers, the APA is developing training programs to assist in these transitions. It also is participating in the apparent shift towards a formalized market, seeking ways to maximize the value of Hoover capacity for its customers.

#### ARIZONA POWER AUTHORITY GOALS

#### 2025 through 2029

**GOAL #1:** To be a leader for Hoover, Arizona, the Colorado River and Public Power as a whole.

**OBJECTIVES:** Be actively engaged in Hoover management, especially with Engineering and Operations Committee, Technical Review Committee and annual budgeting. Be a resource for all of our 63 customers. Develop and enhance relationships with state and federal legislators and federal staff.

**GOAL** #2: *Strive for Operational Excellence.* 

**OBJECTIVES:** Evaluate, educate, enhance and encourage our existing and potential staff. Establish proper staffing for expected workload, provide training for existing staff, and control or reduce costs.

**GOAL** #3: To Create a Culture of Customer Service.

**OBJECTIVES:** Continue to improve the relationships with our customers. Have regular meeting with them at the APA and at their place of business. Create a 3<sup>rd</sup> place environment at the APA for customers, with flex workspace, so customers can interact and engage with staff. Provide quarterly/monthly training for customers/staff and legislators.

Agency:	Power Authority	
rigonoy.	i onoi riamonty	

Administrative Costs Summary	FY 2025	
Personal Services	500.3	
ERE	159.9	
All Other	560.9	
Administrative Costs Total:	1,221.1	
Administrative Costs / Total Expenditure Ratio	Request	Admin %
FY 2025	20,833.4	5.9%

#### **Arizona Power Authority**


#### **Fund 1113 Justification:**

Future revenue which will be deposited into the Fund Deposit Fund (Power Authority) are primarily based upon Western Area Power Administration's projection of energy and capacity from Hoover Dam, debt service, and administration costs.

#### **Fund 1114 Justification:**

The primary component is supplemental requested by our customers and is treated as a pass through. Revenues which are deposited in the APA - General Fund are estimated from the anticipated customer needs for the coming year.

## Organizational Chart



	FY 2023 Actuals	FY 2024 Expenditure Plan	FY 2025 Funding Issue	FY 2029 Total Reques
Program: PAA-1-0 Arizona Power Author	rity			
Expenditure Categories				
FTE	9.0	9.0	-	9.0
Personal Services	434.3	500.3	_	500.
Employee Related Expenditures	112.1	159.9	_	159.
Subtotal Personal Services and ERE	546.4	660.2		660.
Professional & Outside Services	358.6	400.9	-	400.
Travel In-State	8.4	13.4	<u>-</u>	13.
Travel Out-Of-State	27.0	35.5	<u>-</u>	35.
Other Operating Expenditures	17,315.8	18,941.7	(1,000.0)	17,941.
Capital Outlay	3.4	5.0	-	5.
Non-Capital Equipment	22.9	31.9	-	31.
Debt Service	1,730.3	1,725.8	-	1,725.
Transfers-Out	11.2	19.0	-	19.
	-	-	-	
Expenditure Categories Total:	20,023.9	21,833.4	(1,000.0)	20,833.
Fund Source				
Appropriated Funds				
General Fund (Appropriated)	-	1,000.0	(1,000.0)	
APA - General Fund (Appropriated)	<u>-</u>	-	-	
Appropriated Funds Total:		1,000.0	(1,000.0)	
Non-Appropriated Funds			<u> </u>	
Interest Income Fund (Non-Appropriated)	49.4	246.0		246.
Fund Deposits Fund (Non-Appropriated)	49.4 19,869.4		-	
APA - General Fund (Non-Appropriated)	19,609.4	20,349.0 238.4	-	20,349. 238.
Non-Appropriated Funds Total:	20,023.9	20,833.4		20,833.
Arizona Power Authority Total:	20,023.9	21,833.4	(1,000.0)	20,833.
Anzona Fower Authority Total.	20,023.9	21,033.4	(1,000.0)	20,033.
Sub Program: PAA-1-1 Arizona Power Author	rity			
Expenditure Categories				
FTE	9.0	9.0	-	9.

Agency: Power Authorit	у			
	FY 2023 Actuals	FY 2024 Expenditure Plan	FY 2025 Funding Issue	FY 2025 Total Request
Program: PAA-1-0 Arizona Power	Authority			
Sub Program: PAA-1-1 Arizona Power	Authority			
Personal Services	434.3	500.3	-	500.3
Employee Related Expenditures	112.1	159.9	<u>-</u>	159.9
Subtotal Personal Services and ERE	546.4	660.2	-	660.2
Professional & Outside Services	358.6	400.9	-	400.9
Travel In-State	8.4	13.4	-	13.4
Travel Out-Of-State	27.0	35.5	-	35.5
Other Operating Expenditures	17,315.8	18,941.7	(1,000.0)	17,941.7
Capital Outlay	3.4	5.0	-	5.0
Non-Capital Equipment	22.9	31.9	-	31.9
Debt Service	1,730.3	1,725.8	-	1,725.8
Transfers-Out	11.2	19.0	-	19.0
Expenditure Categories Tota	al: 20,023.9	21,833.4	(1,000.0)	20,833.4
Fund Source				
Appropriated Funds				
General Fund (Appropriated)	-	1,000.0	(1,000.0)	-
APA - General Fund (Appropriated)	-	-	-	-
Appropriated Funds Total	al: -	1,000.0	(1,000.0)	-
Non-Appropriated Funds				
Interest Income Fund (Non-Appropriated)	49.4	246.0	-	246.0
Fund Deposits Fund (Non-Appropriated)	19,869.4	20,349.0	-	20,349.0
APA - General Fund (Non-Appropriated)	105.0	238.4	-	238.4
Non-Appropriated Funds Tota	al: 20,023.9	20,833.4	-	20,833.4
Arizona Power Authority Tota	al: 20,023.9	21,833.4	(1,000.0)	20,833.4

Agency:		Power Authority				
			FY 2023 Actuals	FY 2024 Expenditure Plan	FY 2025 Funding Issue	FY 2025 Total Request
Program: P	AA-1-0	Arizona Power Authori	ty			
Fund: A	A1000	General Fund				
Appropriated		1				
Personal Services			_	_	-	-
Employee Related E	Expenditu	res	-	_	_	_
Subtotal Personal			_		_	
Professional & Outs	ide Servic	ces			-	
Travel In-State			-	-	_	-
Travel Out-Of-State			-	-	-	-
Other Operating Ex	penditures	3	-	1,000.0	(1,000.0)	-
Capital Outlay			-	-	· · · · · · -	-
Non-Capital Equipm	ent		-	-	_	_
Debt Service			-	-	-	-
Transfers-Out			-	-	-	-
			-	-	-	-
E	xpenditu	re Categories Total:		1,000.0	(1,000.0)	-
		General Fund Total:	-	1,000.0	(1,000.0)	
Fund: P	A1112	Interest Income Fund				
Non-Appropria	ted					
Personal Services			-	-	-	-
Employee Related B	Expenditu	res	<u> </u>		<u> </u>	
Subtotal Personal	Services	and ERE			<u> </u>	-
Professional & Outs	ide Servic	ces	-	-	-	-
Travel In-State			-	-	-	-
Travel Out-Of-State			-	-	-	-
Other Operating Ex	penditures	5	49.4	246.0	-	246.0
Capital Outlay			-	-	-	-
Non-Capital Equipm	ent		-	-	-	-
Debt Service			-	-	-	-
Transfers-Out			-	-	-	-

Agency: Po	ower Authority				
	_	FY 2023 Actuals	FY 2024 Expenditure Plan	FY 2025 Funding Issue	FY 2025 Total Request
Program: PAA-1-0 A	rizona Power Auth	ority			
Fund: PA1112 In	terest Income Fun	d			
Expenditure (	 Categories Total:	49.4	246.0	<u> </u>	246.0
Interest Inc	come Fund Total:	49.4	246.0		246.0
Fund: PA1113 F	und Deposits Fund	l			
Non-Appropriated					
Personal Services		434.3	500.3	_	500.3
Employee Related Expenditures		112.1	159.9	_	159.9
Subtotal Personal Services and		546.4	660.2	_	660.2
Professional & Outside Services	_	358.6	400.9	-	400.9
Travel In-State		8.4	13.4	-	13.4
Travel Out-Of-State		27.0	35.5	-	35.5
Other Operating Expenditures		17,164.7	17,462.3	_	17,462.3
Capital Outlay		-	-	-	-
Non-Capital Equipment		22.9	31.9	_	31.9
Debt Service		1,730.3	1,725.8	_	1,725.8
Transfers-Out		11.2	19.0	_	19.0
		-	-	-	-
Expenditure (	Categories Total:	19,869.4	20,349.0		20,349.0
Fund Dep	osits Fund Total:	19,869.4	20,349.0		20,349.0
Fund: PA1114 A	PA - General Fund				
Appropriated	1				
Personal Services	_	_	_	_	_
Employee Related Expenditures		<del>-</del>	<del>-</del>	<b>-</b>	-
Subtotal Personal Services and	_			<u>-</u>	
Professional & Outside Services	_				
Travel In-State		_	<u>-</u>	- -	_
Travel Out-Of-State		_	_	<u>-</u>	_
Other Operating Expenditures		-	-	-	-
Other Operating Expenditures		-	-	-	-

PBU Individual

All dollars are presented in thousands (not FTE)

Date Printed:

9/12/2023 1:38:57 PM

Agency:		Power Authority				
			FY 2023 Actuals	FY 2024 Expenditure Plan	FY 2025 Funding Issue	FY 2025 Total Reques
Program:	PAA-1-0	Arizona Power Author	ity			
Fund:	PA1114	APA - General Fund				
Capital Outlay			-	-	-	
Non-Capital Equip	oment		-	-	-	
Debt Service			-	-	-	
Transfers-Out			-	-	-	
			-	-	-	
	Expenditu	re Categories Total:	<u> </u>	<u> </u>		
Non-Appropr	iated					
Personal Services	3		-	-	-	
Employee Related	d Expenditur	res	-	-	-	
Subtotal Persona	al Services	and ERE	-	-	-	
Professional & Ou	ıtside Servic	ces	-	-	-	
Travel In-State			-	-	-	
Travel Out-Of-Sta	te		-	-	-	
Other Operating E	Expenditures	3	101.6	233.4	-	233.4
Capital Outlay			3.4	5.0	-	5.0
Non-Capital Equip	oment		-	-	-	
Debt Service			-	-	-	
Transfers-Out			-	-	-	
			-	-	-	
	Expenditu	re Categories Total:	105.0	238.4	-	238.4
	APA -	General Fund Total:	105.0	238.4		238.
P	rogram Tot	tal for Select Funds:	20,023.9	21,833.4	(1,000.0)	20,833.
Sub Program:	PAA-1-1	Arizona Power Author	ity			
Fund:	AA1000	General Fund				
Appropriated						
Personal Services			-	-	-	
Employee Related	d Expenditur	res	-	-	-	
	0/12/2022 1:3		DPLL Individual			

PBU Individual

All dollars are presented in thousands (not FTE)

Date Printed:

9/12/2023 1:38:57 PM

Agency:		Power Authority				
			FY 2023 Actuals	FY 2024 Expenditure Plan	FY 2025 Funding Issue	FY 2025 Total Request
Program:	PAA-1-0	Arizona Power Authori	ty			
Sub Program:	PAA-1-1	Arizona Power Authori	ty			
Fund:	AA1000	General Fund				
Subtotal Persor	nal Services	and ERE		-	-	
Professional & C	outside Servi	ces	-	-	-	
Travel In-State			-	-	-	-
Travel Out-Of-St	ate		-	-	-	-
Other Operating	Expenditure	S	-	1,000.0	(1,000.0)	-
Capital Outlay			-	-	-	-
Non-Capital Equ	ipment		-	-	-	-
Debt Service			-	-	-	-
Transfers-Out			-	-	-	
			-	-	-	
	Expenditu	ure Categories Total:		1,000.0	(1,000.0)	
		General Fund Total:	-	1,000.0	(1,000.0)	
Fund:	PA1112	Interest Income Fund				
Non-Approp	riated					
Personal Service	es		-	-	-	-
Employee Relate	ed Expenditu	ires	-	-	-	-
Subtotal Persor	nal Services	and ERE		-	-	
Professional & C	outside Servi		<u> </u>	-	-	-
	Outside Servi		- -	-		-
Travel In-State			- - -	- - -	- - -	
Travel In-State Travel Out-Of-St	tate	ces	- - - 49.4	- - - 246.0	- - - -	- - - 246.0
Travel In-State Travel Out-Of-St Other Operating	tate	ces	- - - 49.4	- - 246.0	- - - -	246.0
Travel In-State Travel Out-Of-St Other Operating Capital Outlay	tate Expenditure	ces	- - - 49.4 -	- - 246.0 -	- - - - -	246.0
Professional & C Travel In-State Travel Out-Of-St Other Operating Capital Outlay Non-Capital Equ Debt Service	tate Expenditure	ces	- - - 49.4 - -	- - 246.0 - -	- - - - -	246.0
Travel In-State Travel Out-Of-St Other Operating Capital Outlay Non-Capital Equ Debt Service	tate Expenditure	ces	- - - 49.4 - - -	- - 246.0 - -	- - - - - -	246.0
Travel In-State Travel Out-Of-St Other Operating Capital Outlay Non-Capital Equ	tate Expenditure	ces	- - 49.4 - - - -	- 246.0 - - - -	- - - - - - -	246.0

Agency:		Power Authority				
			FY 2023 Actuals	FY 2024 Expenditure Plan	FY 2025 Funding Issue	FY 2025 Total Request
Program:	PAA-1-0	Arizona Power Author	rity			
Sub Program:	PAA-1-1	Arizona Power Author	rity			
Fund:	PA1112	Interest Income Fund				
	Interes	t Income Fund Total:	49.4	246.0	-	246.0
Fund:	PA1113	Fund Deposits Fund				
Non-Appropri	ated					
Personal Services	<b>;</b>	-	434.3	500.3	-	500.3
Employee Related	d Expenditu	ıres	112.1	159.9	-	159.9
Subtotal Persona	al Services	and ERE	546.4	660.2	-	660.2
Professional & Ou	ıtside Servi	ces	358.6	400.9	-	400.9
Travel In-State			8.4	13.4	-	13.4
Travel Out-Of-Sta	te		27.0	35.5	-	35.5
Other Operating E	xpenditure	s	17,164.7	17,462.3	-	17,462.3
Capital Outlay			-	-	-	-
Non-Capital Equip	ment		22.9	31.9	-	31.9
Debt Service			1,730.3	1,725.8	-	1,725.8
Transfers-Out			11.2	19.0	-	19.0
			-	-	-	-
	Expenditu	ure Categories Total:	19,869.4	20,349.0	-	20,349.0
	Fund I	Deposits Fund Total:	19,869.4	20,349.0		20,349.0
Fund:	PA1114	APA - General Fund				
Appropriated						
Personal Services	,		-	-	-	-
Employee Related	d Expenditu	ıres	-	-	-	-
Subtotal Persona	al Services	and ERE				
Professional & Ou	ıtside Servi	ces	-	-	-	-
Travel In-State			-	-	-	-
Travel Out-Of-Sta	te		-	-	-	-
Other Operating E	xpenditure	s	-	-	-	-

PBU Individual

All dollars are presented in thousands (not FTE)

Date Printed:

9/12/2023 1:38:57 PM

Agency:		Power Authority				
			FY 2023 Actuals	FY 2024 Expenditure Plan	FY 2025 Funding Issue	FY 2025 Total Request
Program:	PAA-1-0	Arizona Power Authorit	у			
Sub Program:	PAA-1-1	Arizona Power Authorit	у			
Fund:	PA1114	APA - General Fund				
Capital Outlay			-	-	-	-
Non-Capital Equi	pment		-	-	-	-
Debt Service			-	-	-	-
Transfers-Out			-	-	-	-
			-	-	-	-
	Expenditu	ıre Categories Total:				-
Non-Appropr	riated					
Personal Services	s		-	-	-	-
Employee Relate	d Expenditu	res	-	-	-	-
Subtotal Person	al Services	and ERE	-	-	-	-
Professional & O	utside Servi	ces	-	-	-	-
Travel In-State			-	-	-	-
Travel Out-Of-Sta	ate		-	-	-	-
Other Operating I	Expenditure	s	101.6	233.4	-	233.4
Capital Outlay			3.4	5.0	-	5.0
Non-Capital Equi	pment		-	-	-	-
Debt Service			-	-	-	-
Transfers-Out			-	-	-	-
			-	-	-	-
	Expenditu	ure Categories Total:	105.0	238.4	-	238.4
	APA -	General Fund Total:	105.0	238.4	_	238.4
Sub F	Program To	tal for Select Funds:	20,023.9	21,833.4	(1,000.0)	20,833.4

	FY 2023 Actuals	FY 2024 Expenditure Plan	FY 2025 Funding Issue	FY 2025 Total Request
Program: PAA-1-0 Arizona Power Authority				
FTE				
FTE	9.0	9.0		9.0
Expenditure Category Total:	9.0	9.0		9.0
			<del></del>	
Fund Source				
Non-Appropriated Funds				
PA1113 Fund Deposits Fund (Non-Appropriated)	9.0	9.0	<u> </u>	9.0
Non-Appropriated Funds Total:	9.0	9.0	<u> </u>	9.0
Fund Source Total:	9.0	9.0	<u> </u>	9.0
Personal Services				
Personal Services	428.2	495.5	-	495.5
Board & Commission Members Compensation	6.1	4.8	-	4.8
Expenditure Category Total:	434.3	500.3	-	500.3
Fund Source				
Non-Appropriated Funds				
PA1113 Fund Deposits Fund (Non-Appropriated)	434.3	500.3	_	500.3
Non-Appropriated Funds Total:	434.3	500.3		500.3
Fund Source Total:	434.3	500.3	_	500.3
Employee Related Expenditures				
Employee Related Expenses	112.1	159.9	<u>-</u>	159.9
Expenditure Category Total:	112.1	159.9		159.9
Fund Source				
Non-Appropriated Funds				
PA1113 Fund Deposits Fund (Non-Appropriated)	112.1	159.9	_	159.9
Non-Appropriated Funds Total:	112.1	159.9		159.9
Fund Source Total:	112.1	159.9		159.9
Danna siation and Assaultination 5				
Depreciation and Amortization Expenses  Expenditure Category Totals	<del>-</del>	<del>-</del> -	<del>-</del> -	-
Expenditure Category Total:	<u>-</u>	<u> </u>	<del>-</del> _	-

	FY 2023	FY 2024 Expenditure	FY 2025 Funding	FY 2025 Total
	Actuals	Plan	Issue	Reques
Program: PAA-1-0 Arizona Power Authority				
Non-Appropriated Funds				
PA1113 Fund Deposits Fund (Non-Appropriated)	-	-	-	
Non-Appropriated Funds Total:	-	-	-	
Fund Source Total:	<u> </u>		<u> </u>	
Professional & Outside Services				
Professional and Outside Services	-	400.9	-	400.9
External Investment Services	60.5	-	-	-
Other External Financial Services	35.7	-	-	-
External Legal Services	40.2	-	-	-
Other Professional & Outside Services	222.2	<u>-</u>	<u> </u>	-
Expenditure Category Total:	358.6	400.9	<u> </u>	400.9
Fund Source				
Non-Appropriated Funds  PA1113 Fund Deposits Fund (Non-Appropriated)	358.6	400.9	<u>-</u>	400.9
Non-Appropriated Funds Total:	358.6	400.9		400.9
Fund Source Total:	358.6	400.9	-	400.9
Travel In-State				
Travel In-State	8.4	13.4	-	13.4
Expenditure Category Total:	8.4	13.4	-	13.4
Fund Source				
Non-Appropriated Funds				
PA1113 Fund Deposits Fund (Non-Appropriated)	8.4	13.4	-	13.4
Non-Appropriated Funds Total:	8.4	13.4	-	13.4
Fund Source Total:	8.4	13.4	-	13.4
Travel Out-Of-State				
Travel Out of State	27.0	35.5	-	35.5
Expenditure Category Total:	27.0	35.5	-	35.5
			<del></del> -	·

Agency	Power Authority				
		FY 2023 Actuals	FY 2024 Expenditure Plan	FY 2025 Funding Issue	FY 2025 Total Request
Prograi	m: PAA-1-0 Arizona Power Authority	<u> </u>			
Non-App	propriated Funds				
PA1113	Fund Deposits Fund (Non-Appropriated)	27.0	35.5	-	35.5
	Non-Appropriated Funds Total:	27.0	35.5	-	35.5
	Fund Source Total:	27.0	35.5	-	35.5
Other	Operating Expenditures				
	Other Operating Expenses	-	18,941.7	(1,000.0)	17,941.7
	Risk Management Charges to State Agencies	3.1	-	-	-
	Other External Telecommunication Service	7.4	-	-	-
	Electricity	15.0	-	-	-
	Sanitation Waste Disposal	0.8	-	-	-
	Repair & Maintenance - Buildings	22.7	-	-	-
	Office Supplies	3.6	-	-	-
	Other Resale Supplies	16,305.4	-	-	-
	Conference Registration / Attendance Fees	29.7	-	-	-
	Internal Printing	0.6	-	-	-
	Postage & Delivery	0.1	-	-	-
	Other Miscellaneous Operating	927.3	<u> </u>	<u> </u>	-
	Expenditure Category Total:	17,315.8	18,941.7	(1,000.0)	17,941.7
	Source riated Funds				
			4 000 0	(4.000.0)	
AA1000	General Fund (Appropriated)	-	1,000.0	(1,000.0)	-
PA1114	APA - General Fund (Appropriated)	<del>-</del>	- 4 000 0	- (4.000.0)	
Non-Ap <sub>l</sub>	Appropriated Funds Total: propriated Funds	<u> </u>	1,000.0	(1,000.0)	•
PA1112	Interest Income Fund (Non-Appropriated)	49.4	246.0	-	246.0
PA1113	Fund Deposits Fund (Non-Appropriated)	17,164.7	17,462.3	-	17,462.3
PA1114	APA - General Fund (Non-Appropriated)	101.6	233.4	-	233.4
	Non-Appropriated Funds Total:	17,315.8	17,941.7	-	17,941.7
	Fund Source Total:	17,315.8	18,941.7	(1,000.0)	17,941.7
Capita	al Outlay				
	Capital Outlay	3.4	5.0	-	5.0
	Expenditure Category Total:	3.4	5.0	-	5.0

Agency: Power Authority				
	FY 2023 Actuals	FY 2024 Expenditure Plan	FY 2025 Funding Issue	FY 2025 Tota Reques
Program: PAA-1-0 Arizona Power Authority	· ·	-		
Fund Source				
Non-Appropriated Funds				
PA1114 APA - General Fund (Non-Appropriated)	3.4	5.0	-	5.0
Non-Appropriated Funds Total:	3.4	5.0		5.0
Fund Source Total:	3.4	5.0		5.0
Non-Capital Equipment				
Non-Capital Resources	-	31.9	-	31.9
Computer Equipment – Non- Capitalized Purchases	17.1	-	-	
Purchased or licensed software / website	5.7	_	-	
Expenditure Category Total:	22.9	31.9		31.9
Fund Source				
Non-Appropriated Funds				
PA1113 Fund Deposits Fund (Non-Appropriated)	22.9	31.9	-	31.9
Non-Appropriated Funds Total:	22.9	31.9	-	31.9
Fund Source Total:	22.9	31.9	-	31.9
Debt Service				
Debt Service	1,730.3	1,725.8	-	1,725.8
Expenditure Category Total:	1,730.3	1,725.8	-	1,725.8
Fund Source				
Non-Appropriated Funds				
PA1113 Fund Deposits Fund (Non-Appropriated)	1,730.3	1,725.8	-	1,725.8
Non-Appropriated Funds Total:	1,730.3	1,725.8	-	1,725.8
Fund Source Total:	1,730.3	1,725.8	-	1,725.8
Transfers-Out				
Transfers	11.2	19.0	-	19.0
Expenditure Category Total:	11.2	19.0	-	19.0
Fund Source				
Non-Appropriated Funds				
PA1113 Fund Deposits Fund (Non-Appropriated)	11.2	19.0	-	19.0

Agency:	Power Authority				
		FY 2023 Actuals	FY 2024 Expenditure Plan	FY 2025 Funding Issue	FY 2025 Total Request
Program: PAA-1-0	Arizona Power Authority				
Non-	Appropriated Funds Total:	11.2	19.0	-	19.0
	Fund Source Total:	11.2	19.0		19.0
Sub Program: PAA-1-1	Arizona Power Authority				
FTE					
FTE	_	9.0	9.0	-	9.0
E	kpenditure Category Total:	-	-	-	-
Fund Source					
Non-Appropriated Funds					
PA1113 Fund Deposits Fun	d (Non-Appropriated)	9.0	9.0	<u>-</u>	9.0
Non-	Appropriated Funds Total:	9.0	9.0	<u> </u>	9.0
	Fund Source Total:	9.0	9.0	<u> </u>	9.0
Personal Services					
Personal Services		428.2	495.5	-	495.5
Board & Commission	on Members	6.1	4.8	-	4.8
E	kpenditure Category Total:	434.3	500.3	-	500.3
Fund Source					
Non-Appropriated Funds					
PA1113 Fund Deposits Fun	d (Non-Appropriated)	434.3	500.3	-	500.3
Non-	Appropriated Funds Total:	434.3	500.3	-	500.3
	Fund Source Total:	434.3	500.3	-	500.3
Employee Related Expe	nditures				
Employee Related	Expenses	112.1	159.9	-	159.9
E	kpenditure Category Total:	112.1	159.9	-	159.9
Fund Source					
Non-Appropriated Funds					
PA1113 Fund Deposits Fun	d (Non-Appropriated)	112.1	159.9	-	159.9
Non-	Appropriated Funds Total:	112.1	159.9		159.9
	Fund Source Total:	112.1	159.9	-	159.9

Agency: Power Authority				
	FY 2023 Actuals	FY 2024 Expenditure Plan	FY 2025 Funding Issue	FY 2025 Total Request
Program: PAA-1-0 Arizona Power Authority				
Sub Program: PAA-1-1 Arizona Power Authority				
Depreciation and Amortization Expenses	<del>-</del>	<u>-</u> _	<del>-</del> -	-
Expenditure Category Total:			<u> </u>	-
Fund Source				
Non-Appropriated Funds				
PA1113 Fund Deposits Fund (Non-Appropriated)	-	_	-	-
Non-Appropriated Funds Total:		-		-
Fund Source Total:	-	-	-	-
Professional & Outside Services				
Professional and Outside Services	-	400.9	-	400.9
External Investment Services	60.5	-	-	-
Other External Financial Services	35.7	-	-	-
External Legal Services	40.2	-	-	-
Other Professional & Outside Services	222.2		<u>-</u>	-
Expenditure Category Total:	358.6	400.9	<u> </u>	400.9
Fund Source				
Non-Appropriated Funds				
PA1113 Fund Deposits Fund (Non-Appropriated)	358.6	400.9	-	400.9
Non-Appropriated Funds Total:	358.6	400.9	-	400.9
Fund Source Total:	358.6	400.9	-	400.9
Travel In-State				
Travel In-State	8.4	13.4	-	13.4
Expenditure Category Total:	8.4	13.4	-	13.4
Fund Source				
Non-Appropriated Funds				
PA1113 Fund Deposits Fund (Non-Appropriated)	8.4	13.4	-	13.4
Non-Appropriated Funds Total:	8.4	13.4		13.4
Fund Source Total:	8.4	13.4	-	13.4
Travel Out-Of-State				
Traver Out-Or-Otate				

		FY 2023 Actuals	FY 2024 Expenditure Plan	FY 2025 Funding Issue	FY 2025 Total Request
Program	PAA-1-0 Arizona Power Authority				
Sub Pro	gram: PAA-1-1 Arizona Power Authority				
	Travel Out of State	27.0	35.5	-	35.5
	Expenditure Category Total:	27.0	35.5		35.5
Fund S	Source ropriated Funds				
		07.0	25.5		05.5
PA1113	Fund Deposits Fund (Non-Appropriated)	27.0	35.5	<u> </u>	35.5
	Non-Appropriated Funds Total:  Fund Source Total:	27.0	35.5 35.5	<del>-</del> -	35.5
	runu Source Total:	27.0	აე.ე		35.5
Other (	Operating Expenditures				
	Other Operating Expenses	-	18,941.7	(1,000.0)	17,941.7
	Risk Management Charges to State Agencies	3.1	-	<del>-</del>	-
	Other External Telecommunication Service	7.4	-	-	-
	Electricity	15.0	-	-	-
	Sanitation Waste Disposal	0.8	-	-	-
	Repair & Maintenance - Buildings	22.7	-	-	-
	Office Supplies	3.6	-	-	-
	Other Resale Supplies	16,305.4	-	-	-
	Conference Registration / Attendance Fees	29.7	-	-	-
	Internal Printing	0.6	-	-	-
	Postage & Delivery	0.1	-	-	-
	Other Miscellaneous Operating	927.3	<u> </u>	<u> </u>	-
	Expenditure Category Total:	17,315.8	18,941.7	(1,000.0)	17,941.7
Fund S	Source				
Appropri	ated Funds				
AA1000	General Fund (Appropriated)	-	1,000.0	(1,000.0)	_
PA1114	APA - General Fund (Appropriated)	-	· -	- -	-
Non-App	Appropriated Funds Total:	-	1,000.0	(1,000.0)	-
PA1112	Interest Income Fund (Non-Appropriated)	49.4	246.0	-	246.0
PA1113	Fund Deposits Fund (Non-Appropriated)	17,164.7	17,462.3	-	17,462.3
PA1114	APA - General Fund (Non-Appropriated)	101.6	233.4	-	233.4
	Non-Appropriated Funds Total:	17,315.8	17,941.7		17,941.7

Operating Schedules

All dollars are presented in thousands (not FTE)

9/12/2023 1:38:57 PM

Date Printed:

Agency: Power Authority				
	FY 2023 Actuals	FY 2024 Expenditure Plan	FY 2025 Funding Issue	FY 2025 Total Request
Program: PAA-1-0 Arizona Power Authority				
Sub Program: PAA-1-1 Arizona Power Authority				
Fund Source Total:	17,315.8	18,941.7	(1,000.0)	17,941.7
Capital Outlay				
Capital Outlay	3.4	5.0	_	5.0
Expenditure Category Total:	3.4	5.0		5.0
Fund Source				
Non-Appropriated Funds				
PA1114 APA - General Fund (Non-Appropriated)	3.4	5.0	-	5.0
Non-Appropriated Funds Total:	3.4	5.0	-	5.0
Fund Source Total:	3.4	5.0	-	5.0
Non-Capital Equipment				
Non-Capital Resources	-	31.9	-	31.9
Computer Equipment – Non- Capitalized Purchases	17.1	-	-	-
Purchased or licensed software / website	5.7	<u>-</u> , <u></u>	<u>-</u>	-
Expenditure Category Total:	22.9	31.9		31.9
Fund Source				
Non-Appropriated Funds				
PA1113 Fund Deposits Fund (Non-Appropriated)	22.9	31.9	-	31.9
Non-Appropriated Funds Total:	22.9	31.9	-	31.9
Fund Source Total:	22.9	31.9	-	31.9
Debt Service				
Debt Service	1,730.3	1,725.8	<u>-</u>	1,725.8
Expenditure Category Total:	1,730.3	1,725.8	-	1,725.8
Fund Source				
Non-Appropriated Funds				
PA1113 Fund Deposits Fund (Non-Appropriated)	1,730.3	1,725.8	-	1,725.8
Non-Appropriated Funds Total:	1,730.3	1,725.8		1,725.8
Fund Source Total:	1,730.3	1,725.8		1,725.8

Agency: Power Authority				
	FY 2023 Actuals	FY 2024 Expenditure Plan	FY 2025 Funding Issue	FY 2025 Total Request
Program: PAA-1-0 Arizona Power Authority				
Sub Program: PAA-1-1 Arizona Power Authority				
Transfers-Out				
Transfers	11.2	19.0	-	19.0
Expenditure Category Total:	11.2	19.0		19.0
Fund Source Non-Appropriated Funds				
	44.0	40.0		10.0
PA1113 Fund Deposits Fund (Non-Appropriated)	11.2	19.0	<u>-</u>	19.0
Non-Appropriated Funds Total:	11.2	19.0	<u> </u>	19.0
Fund Source Total:	11.2	19.0	-	19.0

Agency:		Power Authority
Program	:	Arizona Power Authority
Fund:	AA1000	General Fund (Appropriated)

Progr	ram Expenditures	FY 2023 Actuals	FY 2024 Expenditure Plan	FY 2025 Funding Issue	FY 2025 Total Request
PAA-1-1	Arizona Power Authority	-	1,000.0	(1,000.0)	-
	General Fund (Appropriated) Summary Total:	-	1,000.0	(1,000.0)	-
Appro	opriated Funding				
6000	Personal Services	-	-	-	-
6100	Employee Related Expenditures	-	-	-	-
	Subtotal Personal Services and ERE	-	-	-	-
6200	Professional & Outside Services	-	-	-	-
6500	Travel In-State	-	-	-	-
6600	Travel Out-Of-State	-	-	-	-
7000	Other Operating Expenditures	-	1,000.0	(1,000.0)	-
8100	Capital Outlay	-	-	-	-
8500	Non-Capital Equipment	-	-	-	-
8600	Debt Service	-	-	-	-
9100	Transfers-Out	-	-	-	-
		-	-	-	-
	Expenditure Categories Total:	-	1,000.0	(1,000.0)	-
	Fund AA1000 - A Total:	-	1,000.0	(1,000.0)	-

Agency:		Power Authority
Program		Arizona Power Authority
Fund:	PA1112	Interest Income Fund (Non-Appropriated)

Progr	am Expenditures	FY 2023 Actuals	FY 2024 Expenditure Plan	FY 2025 Funding Issue	FY 2025 Total Request
PAA-1-1	Arizona Power Authority	49.4	246.0	-	246.0
	Interest Income Fund (Non-Appropriated) Summary Total:	49.4	246.0	-	246.0
Non-A	Appropriated Funding				
6000	Personal Services	-	-	-	-
6100	Employee Related Expenditures	-	-	-	-
	Subtotal Personal Services and ERE	-	-	-	-
6200	Professional & Outside Services	-	-	-	-
6500	Travel In-State	-	-	-	-
6600	Travel Out-Of-State	-	-	-	-
7000	Other Operating Expenditures	49.4	246.0	-	246.0
8100	Capital Outlay	-	-	-	-
8500	Non-Capital Equipment	-	-	-	-
8600	Debt Service	-	<del>-</del>	-	-
9100	Transfers-Out	-	-	-	-
		-	-	-	-
	Expenditure Categories Total:	49.4	246.0		246.0
	Fund PA1112 - N Total:	49.4	246.0	-	246.0

Agency:		Power Authority
Program		Arizona Power Authority
Fund:	PA1113	Fund Deposits Fund (Non-Appropriated)

Progra	am Expenditures	FY 2023 Actuals	FY 2024 Expenditure Plan	FY 2025 Funding Issue	FY 2025 Total Request
PAA-1-1	Arizona Power Authority	19,869.4	20,349.0	-	20,349.0
	Fund Deposits Fund (Non-Appropriated) Summary Total:	19,869.4	20,349.0	-	20,349.0
Non-A	Appropriated Funding				
6000	Personal Services	434.3	500.3	-	500.3
6100	Employee Related Expenditures	112.1	159.9	-	159.9
	Subtotal Personal Services and ERE	546.4	660.2	-	660.2
6200	Professional & Outside Services	358.6	400.9	-	400.9
6500	Travel In-State	8.4	13.4	-	13.4
6600	Travel Out-Of-State	27.0	35.5	-	35.5
7000	Other Operating Expenditures	17,164.7	17,462.3	-	17,462.3
8100	Capital Outlay	-	-	-	-
8500	Non-Capital Equipment	22.9	31.9	-	31.9
8600	Debt Service	1,730.3	1,725.8	-	1,725.8
9100	Transfers-Out	11.2	19.0	-	19.0
		-	-	-	-
	Expenditure Categories Total:	19,869.4	20,349.0		20,349.0
	Fund PA1113 - N Total:	19,869.4	20,349.0	-	20,349.0

Agency:		Power Authority	
Program		Arizona Power Authority	
Fund:	PA1114	APA - General Fund (Appropriated)	╗

Progr	am Expenditures	FY 2023 Actuals	FY 2024 Expenditure Plan	FY 2025 Funding Issue	FY 2025 Total Request
PAA-1-1	Arizona Power Authority	<u>-</u>	-	-	-
	APA - General Fund (Appropriated) Summary Total:	-	-	-	-
Appro	opriated Funding				
6000	Personal Services	-	-	-	-
6100	Employee Related Expenditures	-	-	-	-
	Subtotal Personal Services and ERE	-	-	-	-
6200	Professional & Outside Services	-	-	-	-
6500	Travel In-State	-	-	-	-
6600	Travel Out-Of-State	-	-	-	-
7000	Other Operating Expenditures	-	-	-	-
8100	Capital Outlay	-	-	-	-
8500	Non-Capital Equipment	-	-	-	-
8600	Debt Service	-	-	-	-
9100	Transfers-Out	-	-	-	-
		-	-	-	-
	Expenditure Categories Total:	<u> </u>	-		-
	Fund PA1114 - A Total:	<u> </u>	-	<u> </u>	-

Agency:		Power Authority
Program		Arizona Power Authority
Fund:	PA1114	APA - General Fund (Non-Appropriated)

Prog	ram Expenditures	FY 2023 Actuals	FY 2024 Expenditure Plan	FY 2025 Funding Issue	FY 2025 Total Request
PAA-1-1	Arizona Power Authority	105.0	238.4	-	238.4
AP	A - General Fund (Non-Appropriated) Summary Total:	105.0	238.4	-	238.4
Non-	Appropriated Funding				
6000	Personal Services	-	-	-	-
6100	Employee Related Expenditures	-	-	-	-
	Subtotal Personal Services and ERE	-	-	-	-
6200	Professional & Outside Services	-	-	-	-
6500	Travel In-State	-	-	-	_
6600	Travel Out-Of-State	-	-	-	-
7000	Other Operating Expenditures	101.6	233.4	-	233.4
8100	Capital Outlay	3.4	5.0	-	5.0
8500	Non-Capital Equipment	-	-	-	-
8600	Debt Service	-	-	-	_
9100	Transfers-Out	-	-	-	-
		-	-	-	-
	Expenditure Categories Total:	105.0	238.4		238.4
	Fund PA1114 - N Total:	105.0	238.4	-	238.4
	Arizona Power Authority Total:	20,023.9	21,833.4	(1,000.0)	20,833.4

## **Program Summary of Expenditure and Budget Request**

Agency: Power Authority

Program: Arizona Power Authority

Progra	am Summary	FY 2023 Actuals	FY 2024 Expenditure Plan	FY 2025 Funding Issue	FY 2025 Total Request
PAA-1-1	Arizona Power Authority	20,023.9	21,833.4	(1,000.0)	20,833.4
	Arizona Power Authority Summary Total:	20,023.9	21,833.4	(1,000.0)	20,833.4
Expen	diture Categories				
FTE	FTE	9.0	9.0	-	9.0
6000	Personal Services	434.3	500.3	-	500.3
6100	Employee Related Expenditures	112.1	159.9	-	159.9
	Subtotal Personal Services and ERE	546.4	660.2	-	660.2
6200	Professional & Outside Services	358.6	400.9	-	400.9
6500	Travel In-State	8.4	13.4	-	13.4
6600	Travel Out-Of-State	27.0	35.5	-	35.5
7000	Other Operating Expenditures	17,315.8	18,941.7	(1,000.0)	17,941.7
8100	Capital Outlay	3.4	5.0	-	5.0
8500	Non-Capital Equipment	22.9	31.9	-	31.9
8600	Debt Service	1,730.3	1,725.8	-	1,725.8
9100	Transfers-Out	11.2	19.0	-	19.0
		-	-	-	-
	Expenditure Categories Total:	20,023.9	21,833.4	(1,000.0)	20,833.4
	Source iated Funds				
AA1000	General Fund (Appropriated)	-	1,000.0	(1,000.0)	-
PA1114	APA - General Fund (Appropriated)			<u>-</u>	_
Non-App	Appropriated Funds Total: propriated Funds	-	1,000.0	(1,000.0)	
PA1112	Interest Income Fund (Non-Appropriated)	49.4	246.0	-	246.0
PA1113	Fund Deposits Fund (Non-Appropriated)	19,869.4	20,349.0	<del>-</del>	20,349.0
PA1114	APA - General Fund (Non-Appropriated)	105.0	238.4	-	238.4
	Non-Appropriated Funds Total:	20,023.9	20,833.4	-	20,833.4
	Arizona Power Authority Summary Total:	20,023.9	21,833.4	(1,000.0)	20,833.4

#### **Revenue Schedule**

Agency:	Power Authority	

Fund: PA1112 Interest Income Fund

AFIS Code	Category of Receipt and Description	FY 2023 Actuals	FY 2024 Estimate	FY 2025 Request
4631	Treasurer's Interest Income	31.8	180.0	180.0
4634	Other Investment Income	17.6	66.0	66.0
	Interest Income Fund Total:	49.4	246.0	246.0

**Forecast Methodology** 

### Fund: PA1113 Fund Deposits Fund

AFIS Code	Category of Receipt an	d Description	FY 2023 Actuals	FY 2024 Estimate	FY 2025 Request
4379	Other Charges for Goods		19,848.3	20,349.0	20,349.0
4699	Miscellaneous Receipts		21.1	-	-
	Fu	nd Deposits Fund Total:	19,869.4	20,349.0	20,349.0

#### **Forecast Methodology**

See Attachment

#### Fund: PA1114 APA - General Fund

AFIS Code	Category of Receipt and Description	FY 2023 Actuals	FY 2024 Estimate	FY 2025 Request
4379	Other Charges for Goods	68.8	58.4	58.4
4631	Treasurer's Interest Income	25.0	168.0	168.0
4901	Operating Transfers In	11.2	12.0	12.0
	APA - General Fund Total:	105.0	238.4	238.4

#### **Forecast Methodology**

See Attachment

## **Funding Issue List**

Agency:	Power Author	ity					
					FY 2025		
Priority	Funding Issue Title		Total FTE	Total Amount	General Fund	Other Appropriated Funds	Non- Appropriated Funds
	Remove FY25 One-time GF appropriations	_	-	(1,000.0)	(1,000.0)	-	-
		Total:		(1,000.0)	(1,000.0)	-	-

## **Funding Issue Detail**

Agency	: Power Authority		
Issue:	Remove FY25 One-time GF appropriations	Remove FY25 One-time GF appropriations	
Pro Fun	gram: Arizona Power Authority d: AA1000 General Fund (Appropriated)		
	Expenditure Categories	FY 2025	
7000	Other Operating Expenditures	(1,000.0)	
	Program/Fund Total:	(1,000.0)	

#### **Funding Issue Narrative**

Agency: **Power Authority** 

Issue: Remove FY25 One-time GF appropriations

Description of Issue: To Remove a one time appropriation for FY24 from FY25

Proposal: To Remove a one time appropriation for FY24 from FY25

**Alternatives** 

Considered:

NA

Impact of Not

Funding This Year:

NA

Statutory Reference:

Equipment to be Purchased (if applicable):

**Classification of New** 

Positions:

Annualization(s):

Alignment with Agency's Strategic Plan or Statutory Responsibilities:

Impact on Historically Underserved,

Marginalized, or **Adversely Affected** 

Groups:

How has feedback been incorporated from groups directly impacted by proposal?:

**Description of how** this furthers the Governor's priorities: NA

NA

Agency: Power Authority

Fund: PA1112 Interest Income Fund

Interest Income is received from investments with the Arizona State Treasurer and from investments in the Debt Service accounts. This income is used for the operating expenses of the Power Authority.

Cash Flow Summary	FY 2023 Actuals	FY 2024 Estimate	FY 2025 Request
Seginning Balance	-	-	-
Revenue (from Revenue Schedule)	49.4	246.0	246.0
otal Available	49.4	246.0	246.0
otal Appropriated Disbursements	-	-	-
otal Non-Appropriated Disbursements	49.4	246.0	246.0
salance Forward to Next Year	-	-	-
explanation for Negative Ending Balance(s):	Power Authority		
Appropriated Expenditure			
Expenditure Categories	FY 2023 Actuals	FY 2024 Estimate	FY 2025 Request
Personal Services		-	-
Employee Related Expenditures	-	-	-
Professional & Outside Services	-	-	-
Travel In-State	-	-	-
Travel Out-Of-State	-	-	-
Food	-	-	-
Aid To Organizations & Individuals	-	-	-
Other Operating Expenditures	-	-	-
Equipment	-	-	-
Capital Outlay	-	-	-
Capital Equipment	-	-	-
Non-Capital Equipment	-	-	-
Debt Service	-	-	-
Cost Allocation & Indirect Costs	-	-	-
Transfers-Out	-	-	-
Appropriated Expenditure Sub-Total:	-	-	-
Non-Lapsing Authority from Prior Years (no entry for BY)	-	-	-
Administrative Adjustments (no entry for BY)	-	-	-
Capital Projects (Land, Bldgs, Improv)	-	-	-
Appropriated 27th Pay Roll	-	-	-
Legislative Fund Transfers	-	-	-
IT Project Transfers	-	-	-

Agency:	Power Authority			
Fund:	PA1112 Interest Income Fund			
Resid	ual Equity Transfer	-	-	-
	fer Due to Fund Balance Cap	_	-	-
Prior	Committed or Obligated Expenditures (no entry f	or AY) -	-	-
Non-A	Appropriated 27th Pay Roll	· -	-	-
Appropria	ted Expenditure Total:	-	-	-
Appropria	ted FTE	-	-	-
Non-	Appropriated Expenditure			
Exper	nditure Categories	FY 2023 Actuals	FY 2024 Estimate	FY 2025 Request
Perso	onal Services	-		-
Emplo	oyee Related Expenditures	-	-	
Profe	ssional & Outside Services	-	-	
Trave	I In-State	-	-	
Trave	l Out-Of-State	-	-	
Food		-	-	
Aid To	o Organizations & Individuals	-	-	
Other	Operating Expenditures	49.4	246.0	246.0
Equip	ment	-	-	
Capita	al Outlay	-	-	
Capita	al Equipment	-	-	
Non-C	Capital Equipment	-	-	
Debt	Service	-	-	
Cost /	Allocation & Indirect Costs	-	-	
Trans	fers-Out			
	Non-Appropriated Expenditure S	Sub-Total: 49.4	246.0	246.0
Non-L	apsing Authority from Prior Years (no entry for E		-	
Admir	nistrative Adjustments (no entry for BY)	-	-	
Capita	al Projects (Land, Bldgs, Improv)	-	-	
Appro	priated 27th Pay Roll	-	-	
Legisl	lative Fund Transfers	-	-	
IT Pro	oject Transfers	-	-	
Resid	ual Equity Transfer	-	-	
Trans	fer Due to Fund Balance Cap	-	-	
Prior	Committed or Obligated Expenditures (no entry f	or AY) -	-	
Non-A	Appropriated 27th Pay Roll	-	-	
lon-Appro	opriated Expenditure Total:	49.4	246.0	246

Agency:		Power Authority
Fund:	PA1112	Interest Income Fund

Non-Appropriated FTE

Agency: Power Authority

Fund: PA1113 Fund Deposits Fund

Revenues in this fund are a result of the sale of Hoover power and related transmission. These funds are used to pay for the operating expenses of the Power Authority.

Cash Flow Summary	FY 2023 Actuals	FY 2024 Estimate	FY 2025 Request
Beginning Balance	-	(0.0)	(0.0)
Revenue (from Revenue Schedule)	19,869.4	20,349.0	20,349.0
Total Available	19,869.4	20,349.0	20,349.0
Total Appropriated Disbursements	-	-	-
Total Non-Appropriated Disbursements	19,869.4	20,349.0	20,349.0
Balance Forward to Next Year	(0.0)	(0.0)	(0.0)
Explanation for Negative Ending Balance(s):	Power Authority		
Appropriated Expenditure			
Expenditure Categories	FY 2023 Actuals	FY 2024 Estimate	FY 2025 Request
Personal Services	-	-	-
Employee Related Expenditures	-	-	-
Professional & Outside Services	-	-	-
Travel In-State	-	-	-
Travel Out-Of-State	-	-	-
Food	-	-	-
Aid To Organizations & Individuals	-	-	-
Other Operating Expenditures	-	-	-
Equipment	-	-	-
Capital Outlay	-	-	-
Capital Equipment	-	-	
Non-Capital Equipment	-	-	
Debt Service	-	-	-
Cost Allocation & Indirect Costs	-	-	-
Transfers-Out	<u> </u>	<u> </u>	-
Appropriated Expenditure Sub-Total:	<u> </u>		
Non-Lapsing Authority from Prior Years (no entry for BY)	-	-	-
Administrative Adjustments (no entry for BY)	-	-	-
Capital Projects (Land, Bldgs, Improv)	-	-	-
Appropriated 27th Pay Roll	-	-	
Legislative Fund Transfers	-	-	-
IT Project Transfers	-	-	

Agency:		Power Authority			
Fund:	PA1113	Fund Deposits Fund			
Resi	dual Equity T	ransfer	-	-	-
Tran	sfer Due to F	und Balance Cap	-	-	-
Prior	Prior Committed or Obligated Expenditures (no entry for AY)		-	-	-
Non-	Non-Appropriated 27th Pay Roll		-	-	_
Appropri	ated Expendi	iture Total:	-	-	-
Appropri	ated FTE		-	-	-

#### **Non-Appropriated Expenditure**

Expenditure Categories	FY 2023 Actuals	FY 2024 Estimate	FY 2025 Request
Personal Services	434.3	500.3	500.3
Employee Related Expenditures	112.1	159.9	159.9
Professional & Outside Services	358.6	400.9	400.9
Travel In-State	8.4	13.4	13.4
Travel Out-Of-State	27.0	35.5	35.5
Food	-	-	-
Aid To Organizations & Individuals	-	-	-
Other Operating Expenditures	17,164.7	17,462.3	17,462.3
Equipment	-	-	-
Capital Outlay	-	-	-
Capital Equipment	-	-	-
Non-Capital Equipment	22.9	31.9	31.9
Debt Service	1,730.3	1,725.8	1,725.8
Cost Allocation & Indirect Costs	-	-	-
Transfers-Out	11.2	19.0	19.0
Non-Appropriated Expenditure Sub-Total:	19,869.4	20,349.0	20,349.0
Non-Lapsing Authority from Prior Years (no entry for BY)		<u>-</u>	-
Administrative Adjustments (no entry for BY)	-	-	-
Capital Projects (Land, Bldgs, Improv)	-	-	-
Appropriated 27th Pay Roll	-	-	-
Legislative Fund Transfers	-	-	-
IT Project Transfers	-	-	-
Residual Equity Transfer	-	-	-
Transfer Due to Fund Balance Cap	-	-	-
Prior Committed or Obligated Expenditures (no entry for AY)	-	-	-
Non-Appropriated 27th Pay Roll	-	-	-
-Appropriated Expenditure Total:	19,869.4	20,349.0	20,349.0

Agency:		Power Authority			
Fund:	PA1113	Fund Deposits Fund			
Non-Appr	opriated FTE		9.0	9.0	9.0

Agency:	Power Authority

Cash Flow Summary	FY 2023 Actuals	FY 2024 Estimate	FY 2025 Request
Beginning Balance	-	(0.0)	(0.0)
Revenue (from Revenue Schedule)	105.0	238.4	238.4
Total Available	105.0	238.4	238.4
Total Appropriated Disbursements	-	-	-
Total Non-Appropriated Disbursements	105.0	238.4	238.4
Balance Forward to Next Year	(0.0)	(0.0)	(0.0)
Explanation for Negative Ending Balance(s):	Power Authority		
Appropriated Expenditure			
Expenditure Categories	FY 2023 Actuals	FY 2024 Estimate	FY 2025 Request
Personal Services	<u> </u>	-	-
Employee Related Expenditures	-	-	_
Professional & Outside Services	-	-	-
Travel In-State	-	-	-
Travel Out-Of-State	-	-	-
Food	-	-	-
Aid To Organizations & Individuals	-	-	-
Other Operating Expenditures	-	-	-
Equipment	-	-	
Capital Outlay	-	-	
Capital Equipment	-	-	-
Non-Capital Equipment	-	-	-
Debt Service	-	-	
Cost Allocation & Indirect Costs	-	-	-
Transfers-Out	-	-	
Appropriated Expenditure Sub-Total:		-	
Non-Lapsing Authority from Prior Years (no entry for BY)	-	-	-
Administrative Adjustments (no entry for BY)	-	-	-
Capital Projects (Land, Bldgs, Improv)	-	-	-
Appropriated 27th Pay Roll	-	-	
Legislative Fund Transfers	-	-	
IT Project Transfers	-	-	
Residual Equity Transfer	-	-	

Fund:

PA1114 APA - General Fund

gency:		Power Authority			
und:	PA1114	APA - General Fund			
Trans	sfer Due to Fi	und Balance Cap	-	-	
Prior	Committed o	r Obligated Expenditures (no entry for AY)	-	-	
Non-	Appropriated	27th Pay Roll	-	-	
ppropria	ted Expendi	ture Total:	-	-	
ppropria	ted FTE		-	-	
Non-	Appropriat	ed Expenditure			
Expe	nditure Cate	gories	FY 2023 Actuals	FY 2024 Estimate	FY 2025 Request
Perso	onal Services		-	-	
Empl	oyee Related	Expenditures	-	-	
Profe	ssional & Ou	tside Services	-	-	
Trave	el In-State		-	-	
Trave	el Out-Of-Stat	e	-	-	
Food			-	-	
Aid T	o Organizatio	ons & Individuals	-	-	
Other	Operating E	xpenditures	101.6	233.4	233.
Equip	oment		-	-	
Capit	al Outlay		3.4	5.0	5.
Capit	al Equipmen		-	-	
Non-	Capital Equip	ment	-	-	
Debt	Service		-	-	
Cost	Allocation &	ndirect Costs	-	-	
Trans	sfers-Out		-	-	
		Non-Appropriated Expenditure Sub-Total:	105.0	238.4	238.
Non-l	Lapsing Auth	ority from Prior Years (no entry for BY)		<u> </u>	
Admi	nistrative Adj	ustments (no entry for BY)	-	-	
Capit	al Projects (L	and, Bldgs, Improv)	-	-	
Appro	opriated 27th	Pay Roll	-	-	
Legis	lative Fund T	ransfers	-	-	
IT Pro	oject Transfe	rs	-	-	
Resid	dual Equity Ti	ransfer	-	-	
Trans	sfer Due to F	und Balance Cap	-	-	
Prior	Committed o	r Obligated Expenditures (no entry for AY)	-	-	
Non-	Appropriated	27th Pay Roll	-	-	
on-Appr	opriated Exp	enditure Total:	105.0	238.4	238
on-Appr	opriated FTE	:	-	-	

gency:	Power Authority		
, <u>,</u>	. one. / tumony		

Date Printed:

Agency: Power Authority

Appro	opriated Funds	FY 2023 Actuals	FY 2024 Expenditure Plan	FY 2025 Funding Issue	FY 2025 Total Request
Program	 n:				
PAA-1-0	Arizona Power Authority	-	1,000.0	(1,000.0)	-
	Appropriated Funds Total:	-	1,000.0	(1,000.0)	-
	Expenditure Categories				
	FTE	-	-	-	-
	Personal Services	-	-	-	-
	Employee Related Expenditures	-	-	-	-
	Subtotal Personal Services and ERE	-	-	-	-
	Professional & Outside Services	-	-	-	-
	Travel In-State	-	-	-	-
	Travel Out-Of-State	-	-	-	-
	Other Operating Expenditures	-	1,000.0	(1,000.0)	-
	Capital Outlay	-	-	-	-
	Non-Capital Equipment	-	-	-	-
	Debt Service	-	-	-	-
	Transfers-Out	-	-	-	-
		-	-	-	-
	Expenditure Categories Total:		1,000.0	(1,000.0)	-

Agency	: Power Authority				
Non-A	ppropriated	FY 2023 Actuals	FY 2024 Expenditure Plan	FY 2025 Funding Issue	FY 2025 Total Request
Program	·· —				
PAA-1-0	Arizona Power Authority	20,023.9	20,833.4	-	20,833.4
	Non-Appropriated Total:	20,023.9	20,833.4	-	20,833.4
	Expenditure Categories				
	FTE	9.0	9.0	-	9.0
	Personal Services	434.3	500.3	-	500.3
	Employee Related Expenditures	112.1	159.9	-	159.9
	Subtotal Personal Services and ERE	546.4	660.2	-	660.2
	Professional & Outside Services	358.6	400.9	-	400.9
	Travel In-State	8.4	13.4	-	13.4
	Travel Out-Of-State	27.0	35.5	-	35.5
	Other Operating Expenditures	17,315.8	17,941.7	-	17,941.7
	Capital Outlay	3.4	5.0	-	5.0
	Non-Capital Equipment	22.9	31.9	-	31.9
	Debt Service	1,730.3	1,725.8	-	1,725.8
	Transfers-Out	11.2	19.0	-	19.0
		-	-	-	-
	Expenditure Categories Total:	20,023.9	20,833.4		20,833.4
	Power Authority Total for All Funds:	20,023.9	21,833.4	(1,000.0)	20,833.4
Appro	priated and Non-Appropriated	FY 2023 Actuals	FY 2024 Expenditure Plan	FY 2024 Funding Issue	FY 2025 Total Request
PAA-1-0	Arizona Power Authority	20,023.9	21,833.4	(1,000.0)	20,833.4
	Power Authority Total for All Funds:	20,023.9	21,833.4	(1,000.0)	20,833.4

Agency:		Power Authority
Fund:	AA1000	General Fund (Appropriated)

	FY 2023 Actuals	FY 2024 Expenditure Plan	FY 2025 Funding Issue	FY 2025 Total Request
Program:				
PAA-1-0 Arizona Power Authority	-	1,000.0	(1,000.0)	-
General Fund (Appropriated) Summary Total:	-	1,000.0	(1,000.0)	-
Expenditure Categories				
FTE	-	-	-	-
Personal Services	-	-	-	-
Employee Related Expenditures	<u>-</u>	<u>-</u>	<u>-</u>	-
Subtotal Personal Services and ERE	-	-	-	-
Professional & Outside Services	-	-	-	-
Travel In-State	-	-	-	-
Travel Out-Of-State	-	-	-	-
Other Operating Expenditures	-	1,000.0	(1,000.0)	-
Capital Outlay	-	-	-	-
Non-Capital Equipment	-	-	-	-
Debt Service	-	-	-	-
Transfers-Out	-	-	-	-
	-	-	-	-
Expenditure Categories Total:		1,000.0	(1,000.0)	-

Agency	: Power Authority				
Fund:	PA1112 Interest Income Fund (Non-Ap	propriated)			
		FY 2023 Actuals	FY 2024 Expenditure Plan	FY 2025 Funding Issue	FY 2025 Total Request
Program	:				
PAA-1-0	Arizona Power Authority	49.4	246.0	-	246.0
	Interest Income Fund (Non-Appropriated) Summary Total:	49.4	246.0	-	246.0
	Expenditure Categories				
	FTE	-	-	-	-
	Personal Services	-	-	-	-
	Employee Related Expenditures	<u>-</u>	<u> </u>	<u>-</u>	-
	Subtotal Personal Services and ERE	-		-	-
	Professional & Outside Services	-	-	-	-
	Travel In-State	-	-	-	-
	Travel Out-Of-State	-	-	-	-
	Other Operating Expenditures	49.4	246.0	-	246.0
	Capital Outlay	-	-	-	-
	Non-Capital Equipment	-	-	-	-
	Debt Service	-	-	-	-
	Transfers-Out	-	-	-	-
		-	-	_	-

Expenditure Categories Total: 49.4

246.0

246.0

Agency	: Power Authority				
Fund:	PA1113 Fund Deposits Fund (Non-App	propriated)			
		FY 2023 Actuals	FY 2024 Expenditure Plan	FY 2025 Funding Issue	FY 2025 Total Request
Program	 :				
PAA-1-0	Arizona Power Authority	19,869.4	20,349.0	-	20,349.0
	Fund Deposits Fund (Non-Appropriated) Summary Total:	19,869.4	20,349.0	-	20,349.0
	Expenditure Categories				
	FTE	9.0	9.0	-	9.0
	Personal Services	434.3	500.3	-	500.3
	Employee Related Expenditures	112.1	159.9	-	159.9
	Subtotal Personal Services and ERE	546.4	660.2	-	660.2
	Professional & Outside Services	358.6	400.9	-	400.9
	Travel In-State	8.4	13.4	-	13.4
	Travel Out-Of-State	27.0	35.5	-	35.5
	Other Operating Expenditures	17,164.7	17,462.3	-	17,462.3
	Capital Outlay	-	-	-	-
	Non-Capital Equipment	22.9	31.9	-	31.9
	Debt Service	1,730.3	1,725.8	-	1,725.8
	Transfers-Out	11.2	19.0	-	19.0
		-	-	-	-
	Expenditure Categories Total:	19,869.4	20,349.0		20,349.0

Agency:		Power Authority
Fund:	PA1114	APA - General Fund (Appropriated)

	FY 2023 Actuals	FY 2024 Expenditure Plan	FY 2025 Funding Issue	FY 2025 Total Request
Program:				
PAA-1-0 Arizona Power Authority	-	-	-	-
APA - General Fund (Appropriated) Summary Total:	-	-	-	-
<b>Expenditure Categories</b>				
FTE	-	-	-	-
Personal Services	-	-	-	-
Employee Related Expenditures	-	-	-	-
Subtotal Personal Services and ERE	-	-	-	
Professional & Outside Services	-	-	-	-
Travel In-State	-	-	-	-
Travel Out-Of-State	-	-	-	-
Other Operating Expenditures	-	-	-	-
Capital Outlay	-	-	-	-
Non-Capital Equipment	-	-	-	-
Debt Service	-	-	-	-
Transfers-Out	-	-	-	-
	-	-	-	-
Expenditure Categories Total:	-	-	-	

Agency:		Power Authority
Fund:	PA1114	APA - General Fund (Non-Appropriated)

		FY 2023 Actuals	FY 2024 Expenditure Plan	FY 2025 Funding Issue	FY 2025 Total Request
Program	n: -				
PAA-1-0	Arizona Power Authority	105.0	238.4	-	238.4
	APA - General Fund (Non-Appropriated) Summary Total:	105.0	238.4	-	238.4
	Expenditure Categories				
	FTE	-	-	-	-
	Personal Services	- - - -	- - - -	- - - -	- - -
	Employee Related Expenditures				
	Subtotal Personal Services and ERE				
	Professional & Outside Services				
	Travel In-State	-	-	-	-
	Travel Out-Of-State	-	-	-	-
	Other Operating Expenditures	101.6	233.4	-	233.4
	Capital Outlay	3.4	5.0 -	-	5.0
	Non-Capital Equipment				
	Debt Service	-	-	-	-
	Transfers-Out	-	-	-	-
		-	-	-	-
	Expenditure Categories Total:	105.0	238.4		238.4